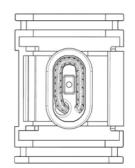
Instruction for assembly Line lock Furlex 200/300 S

Kit No. 200S: 539-256-02

Kit No. 300S: 539-256-03

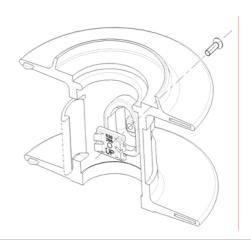


Tools needed:

Torx-Key T25

Place furling line and line lock in the line drum half and tighten the screw hard.



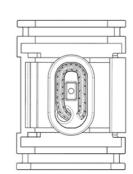


595-162-E 06-10-03

Instruction for assembly Line lock Furlex 200/300 S

└── Kit No. *200*S: 539-256-02

└── Kit No. 300S: 539-256-03

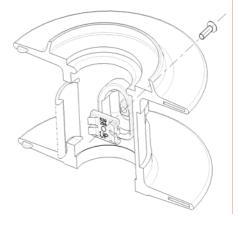


Tools needed:

Torx-Key T25

Place furling line and line lock in the line drum half and tighten the screw hard.





www.seldenmast.com